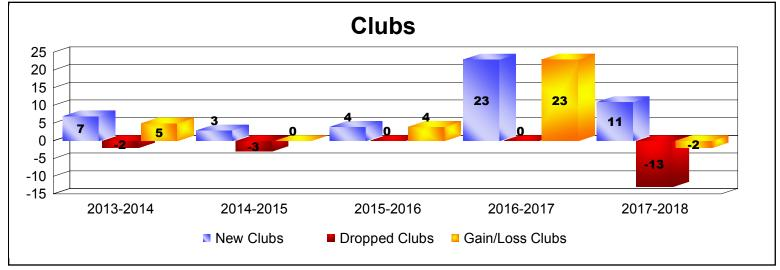
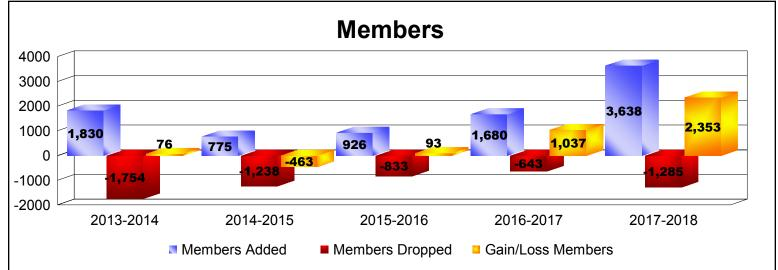
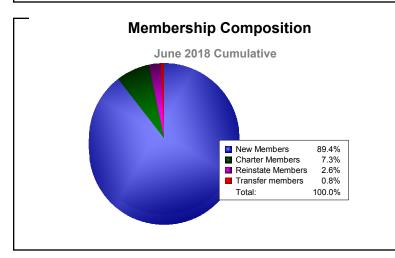
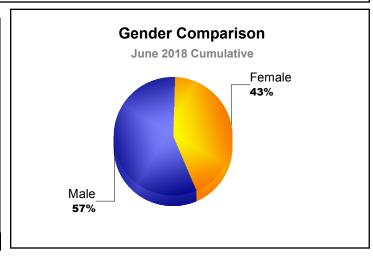
District 3234D2 As of June 2018 Cumulative

Year	New Clubs	Dropped Clubs	Gain/ Loss Clubs	New Members	Charter Members	Reinstate Members	Transfer Members	Total Member Added	Total Members Dropped	Gain/ Loss Members
2013-2014	7	-2	5	1473	225	123	9	1830	-1754	76
2014-2015	3	-3	0	587	119	66	3	775	-1238	-463
2015-2016	4	0	4	643	164	69	50	926	-833	93
2016-2017	23	0	23	1057	546	44	33	1680	-643	1037
2017-2018	11	-13	-2	3252	264	93	29	3638	-1285	2353
Average	10	-4	6	1402	264	79	25	1770	-1151	619









MBR0065 Page 1 of 1 8/27/2018 9:26:01AM